

TOWNHOMES AT PAVILION


BUILT













FOUR BEDROOM HOMES WILL APPEAL TO THE MOST DISCERNING BUYERS.

Our design team has crafted homes defined by a clever use of space and enhanced by beautiful materials and finishes. The homes are oriented to optimise natural light and views of the surrounding greenery as it changes from season to season.



Beautifully appointed kitchens inspire the household chef with every detail, and generous storage, thoughtfully considered. An optional upgrade further enhances the space with a 900mm gas cooktop, electric oven and fully concealed rangehood. A tinted glass splashback, integrated dishwasher and undermounted stainless steel sink ensure the kitchens are uncluttered and highly functional spaces.

Artist's impression: upgraded kitchen - light scheme





Choose from two colour schemes. The dark materials provide a subtle and sophisticated finish, while the lighter hues create a contemporary and Scandinvian-inspired aesthetic.

Artist's impression: typical kitchen - dark option



Large mirrors and set piece tiles are enhanced with the upgraded bathroom package offering elevated luxe through a feature wall of mosaic tiles and beautiful gunmetal tap ware.





STAGE 7A

LOT 756 SARAH 4M

LOT 757 ELLIOT 4

LOT Area	185 m²
Bedrooms	4
Bathrooms	2.5
Study	1
Carparks	2

HOME DIMENSIONS	
Ground Floor Living	75.25 m ²
First Floor Living	53.82 m ²
Garage	35.96 m ²
Total Internal	165.03 m ²
Porch	1.37 m ²
Balcony	19.60 m²
Total Balcony & Porch	20.97 m ²
Total Gross	186.00 m²

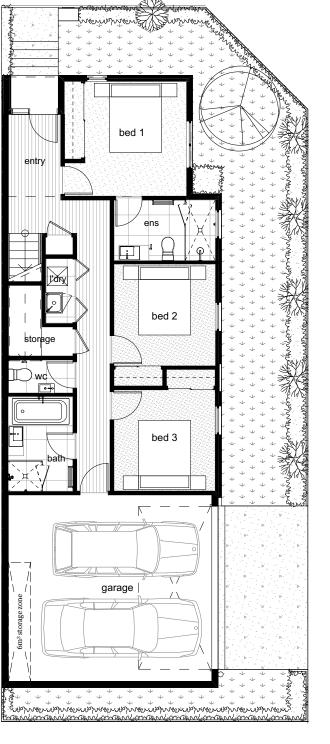
GROUND FLOOR DIMENSIONS

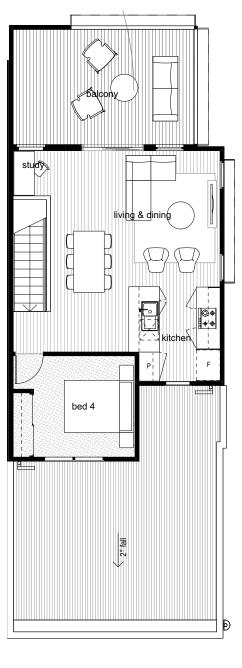
Entry	1.5 x 3.5 m
Hall	1.0 x 8.5 m
Garage	6.0 x 5.5 m
Bed 1	3.0 x 3.3 m
Bed 2	3.0 x 3.0 m
Bed 3	3.0 x 3.0 m
Storage	1.9 x 0.8 m
Laundry	0.8 x 1.9 m
Ensuite	3.0 x 1.8 m
Toilet	1.9 x 1.0 m
Bath	1.9 x 2.7 m

FIRST FLOOR DIMENSIONS	
Living	5.0 x 4.0 m
Bed 4	3.0 x 3.0 m
Kitchen	2.4 x 2.7 m
Study	1.1 x 1.3 m

5.3 x 3.3 m

Balcony





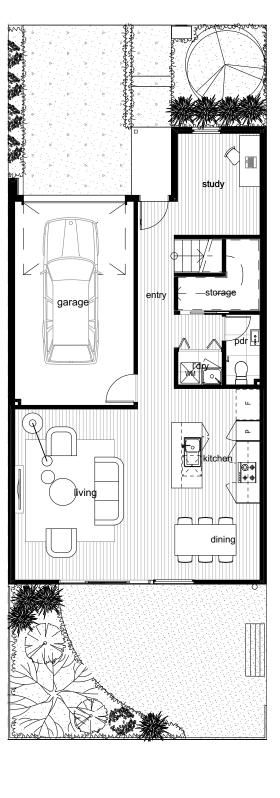
GROUND FLOOR FIRST FLOOR

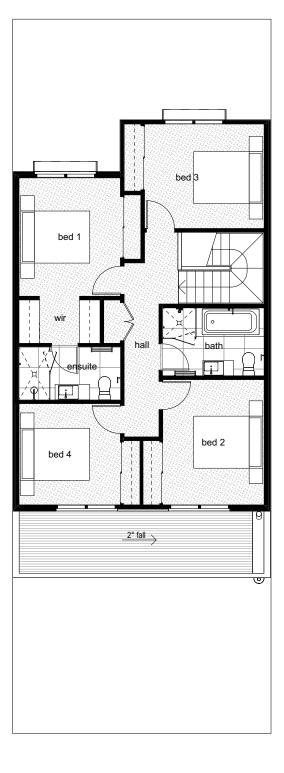
LOT Area	160 m
Bedrooms	4
Bathrooms	2.5
Study	1
Carparks	2

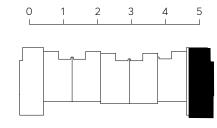
HOME DIMENSIONS	
Ground Floor Living	69.47 m ²
First Floor Living	82.32 m ²
Garage	22.89 m ²
Total Internal	174.68 m²
Porch	2.35 m ²
Total Gross	177.03 m ²
Backyard	34.70 m ²

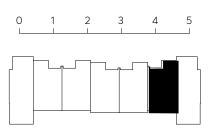
GROUND FLOOR	DIMENSIONS
Entry	1.0 x 6.1 m
Study	2.4 x 3.0 m
Powder Room	1.0 x 2.0 m
Laundry	1.3 x 1.0 m
Garage	3.5 x 6.0 m
Kitchen	2.6 x 3.3 m
Living	4.6 x 5.0 m
Dining	2.6 x 2.2 m
Storage	2.4 x 1.0 m

FIRST FLOOR	DIMENSIONS
Bed 1	3.0 x 3.5 m
Bed 2	3.0 x 3.7 m
Bed 3	3.5 x 3.0 m
Bed 4	3.0 x 3.0 m
Ensuite	3.0 x 1.5 m
Bath	3.0 x 2.0 m
Wir	2.4 x 1.2 m
Hall	1.0 x 5.1 m









LOT 758 ELLIOT 4M

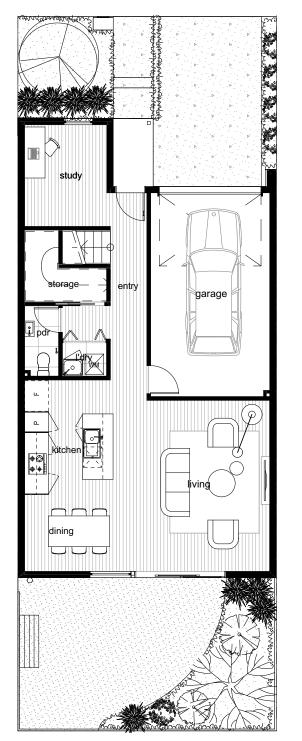
LOT 759 ELLIOT 4

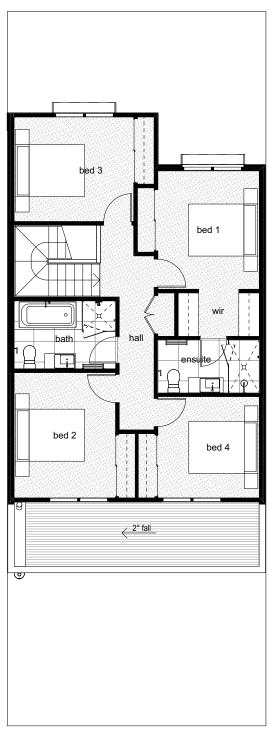
LOT Area	160 m²
Bedrooms	4
Bathrooms	2.5
Study	1
Carparks	2

HOME DIMENSIONS	
Ground Floor Living	69.97 m ²
First Floor Living	81.90 m ²
Garage	22.89 m ²
Total Internal	174.76 m²
Porch	2.35 m ²
Total Gross	177.11 m ²
Backyard	34.70 m ²

GROUND FLOOR	DIMENSIONS
Entry	1.0 x 6.1 m
Study	2.4 x 3.0 m
Powder Room	1.0 x 2.0 m
Laundry	1.3 x 1.0 m
Garage	3.5 x 6.0 m
Kitchen	2.6 x 3.3 m
Living	4.6 x 5.0 m
Dining	2.6 x 2.2 m
Storage	2.4 x 1.0 m

FIRST FLOOR I	DIMENSIONS
Bed 1	3.0 x 3.5 m
Bed 2	3.0 x 3.7 m
Bed 3	3.5 x 3.0 m
Bed 4	3.0 x 3.0 m
Ensuite	3.0 x 1.5 m
Bath	3.0 x 2.0 m
Wir	2.4 x 1.2 m
Hall	1.0 x 5.1 m





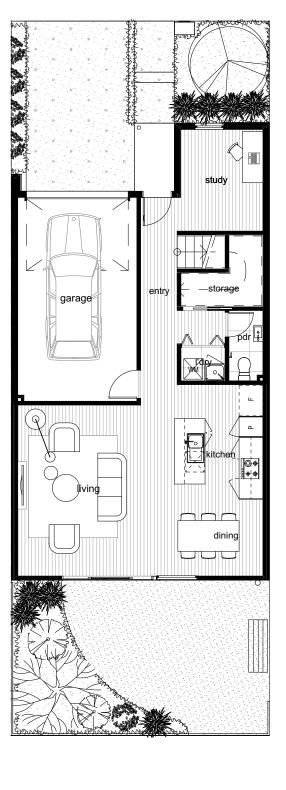
GROUND FLOOR FIRST FLOOR

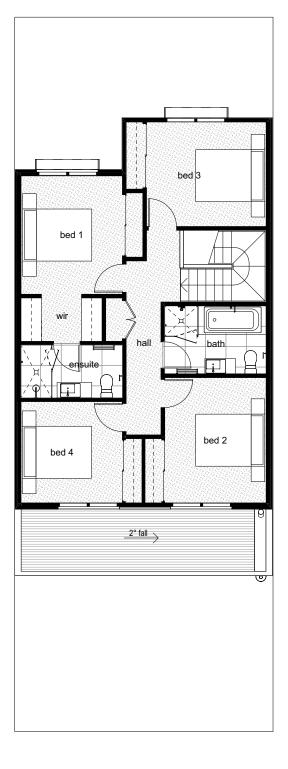
LOT Area	160 m²
Bedrooms Bathrooms Study Carparks	4 2.5 1 2

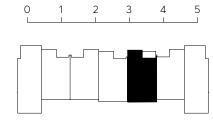
HOME DIMENSIONS	
Ground Floor Living	69.47 m ²
First Floor Living	82.32 m ²
Garage	22.89 m²
Total Internal	174.68 m²
Porch	2.35 m ²
Total Gross	177.03 m²
Backyard	34.40 m ²

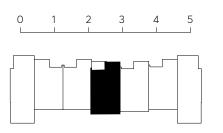
GROUND FLOOR	DIMENSIONS
Entry	1.0 x 6.1 m
Study	2.4 x 3.0 m
Powder Room	1.0 x 2.0 m
Laundry	1.3 x 1.0 m
Garage	3.5 x 6.0 m
Kitchen	2.6 x 3.3 m
Living	4.6 x 5.0 m
Dining	2.6 x 2.2 m
Storage	2.4 x 1.0 m

FIRST FLOOR DIMENSIONS	
Bed 1	3.0 x 3.5 m
Bed 2	3.0 x 3.7 m
Bed 3	3.5 x 3.0 m
Bed 4	3.0 x 3.0 m
Ensuite	3.0 x 1.5 m
Bath	3.0 x 2.0 m
Wir	2.4 x 1.2 m
Hall	1.0 x 5.1 m









LOT 760 ELLIOT 4M

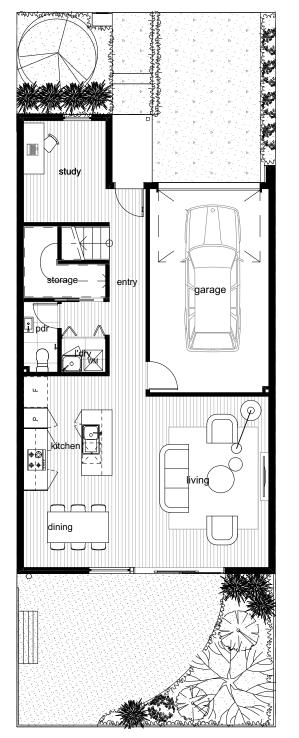
LOT 761 ELLIOT 4M

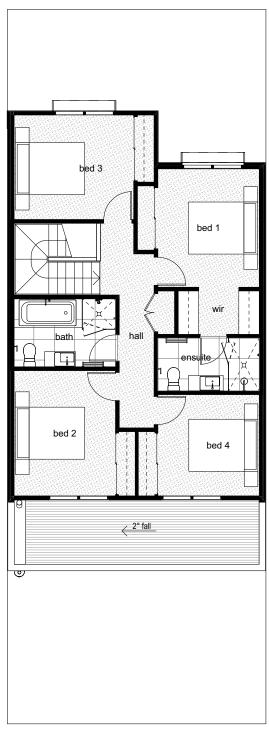
LOT Area	$160\ m^2$
Bedrooms	4
Bathrooms	2.5
Study	1
Carparks	2

HOME DIMENSIONS		
Ground Floor Living	69.98 m²	
First Floor Living	81.91 m ²	
Garage	22.89 m ²	
Total Internal	174.78 m²	
Porch	2.35 m ²	
Total Gross	177.13 m²	
Backyard	30.40 m ²	

GROUND FLOOR	DIMENSIONS
Entry	1.0 x 6.1 m
Study	2.4 x 3.0 m
Powder Room	1.0 x 2.0 m
Laundry	1.3 x 1.0 m
Garage	3.5 x 6.0 m
Kitchen	2.6 x 3.3 m
Living	4.6 x 5.0 m
Dining	2.6 x 2.2 m
Storage	2.4 x 1.0 m

FIRST FLOOR D	DIMENSIONS
Bed 1	3.0 x 3.5 m
Bed 2	3.0 x 3.7 m
Bed 3	3.5 x 3.0 m
Bed 4	3.0 x 3.0 m
Ensuite	3.0 x 1.5 m
Bath	3.0 x 2.0 m
Wir	2.4 x 1.2 m
Hall	1.0 x 5.1 m





GROUND FLOOR FIRST FLOOR

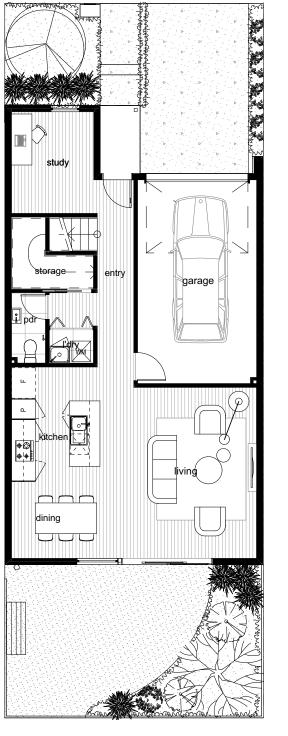
bed 3	
	bed 1
bath	hall wir
	ensuite I
bed 2	bed 4
o	< 2° fall

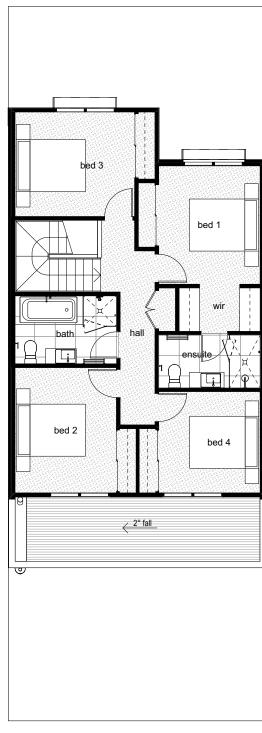
LOT Area	160 m²
Bedrooms Bathrooms Study Carparks	4 2.5 1 2

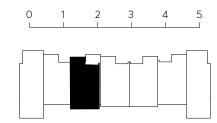
HOME DIMENSIONS	
Ground Floor Living	69.47 m ²
First Floor Living	82.32 m ²
Garage	22.89 m ²
Total Internal	174.68 m²
Porch	2.35 m ²
Total Gross	177.03 m ²
Backyard	34.70 m ²

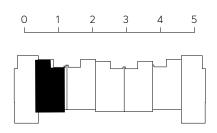
GROUND FLOOR	DIMENSIONS
Entry	1.0 x 6.1 m
Study	2.4 x 3.0 m
Powder Room	1.0 x 2.0 m
Laundry	1.3 x 1.0 m
Garage	3.5 x 6.0 m
Kitchen	2.6 x 3.3 m
Living	4.6 x 5.0 m
Dining	2.6 x 2.2 m
Storage	2.4 x 1.0 m

FIRST FLOOR I	DIMENSIONS
Bed 1	3.0 x 3.5 m
Bed 2	3.0 x 3.7 m
Bed 3	3.5 x 3.0 m
Bed 4	3.0 x 3.0 m
Ensuite	3.0 x 1.5 m
Bath	3.0 x 2.0 m
Wir	2.4 x 1.2 m
Hall	1.0 x 5.1 m









LOT 762 SARAH 4

LOT Area	185 m²
Bedrooms Bathrooms Study Carparks	4 2.5 1 2

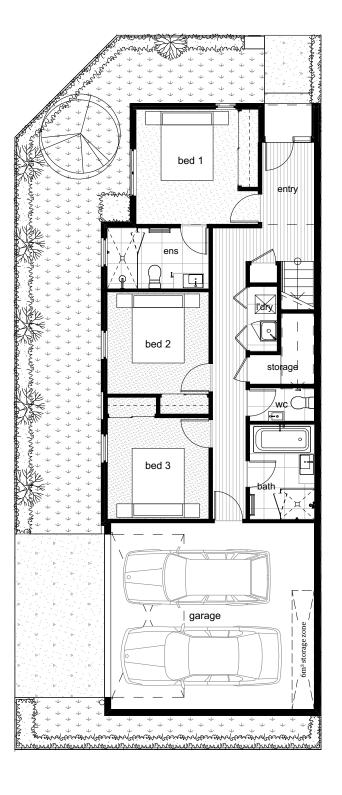
HOME DIMENSIONS		
Ground Floor Living	75.25 m ²	
First Floor Living	53.82 m ²	
Garage	35.96 m ²	
Total Internal	165.03 m ²	
Porch	1.37 m ²	
Balcony	19.60 m²	
Total Balcony & Porch	20.97 m ²	
Total Gross	186.00 m ²	

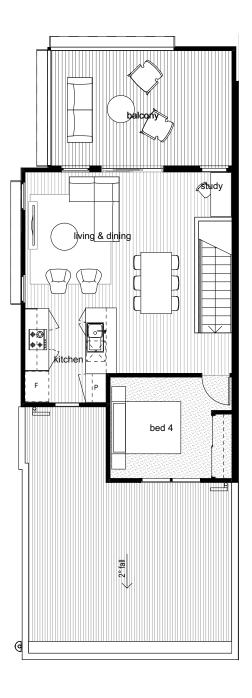
GROUND FLOOR DIMENSIONS

Entry	1.5 x 3.5 m
Hall	1.0 x 8.5 m
Garage	6.0 x 5.5 m
Bed 1	3.0 x 3.3 m
Bed 2	3.0 x 3.0 m
Bed 3	3.0 x 3.0 m
Storage	1.9 x 0.8 m
Laundry	0.8 x 1.9 m
Ensuite	3.0 x 1.8 m
Toilet	1.9 x 1.0 m
Bath	1.9 x 2.7 m

FIRST FLOOR DIMENSIONS

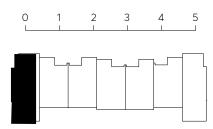
iving	5.0 x 4.0 m
Bed 4	3.0 x 3.0 m
íitchen	2.4 x 2.7 m
itudy	1.1 x 1.3 m
Balcony	5.3 x 3.3 m





GROUND FLOOR

FIRST FLOOR



STAGE 7B

LOT 740 SARAH 4M

LOT 741 ELLIOT 4

LOT Area	$185\ m^2$
Bedrooms	4
Bathrooms	2.5
Study	1
Carparks	2

HOME DIMENSIONS		
Ground Floor Living	75.25 m ²	
First Floor Living	53.82 m ²	
Garage	35.96 m ²	
Total Internal	165.03 m ²	
Porch	1.37 m ²	
Balcony	19.60 m ²	
Total Balcony & Porch	20.97 m ²	
Total Gross	186.00 m²	

GROUND FLOOR DIMENSIONS

Entry	1.5 x 3.5 m
Hall	1.0 x 8.5 m
Garage	6.0 x 5.5 m
Bed 1	3.0 x 3.3 m
Bed 2	3.0 x 3.0 m
Bed 3	3.0 x 3.0 m
Storage	1.9 x 0.8 m
Laundry	0.8 x 1.9 m
Ensuite	3.0 x 1.8 m
Toilet	1.9 x 1.0 m
Bath	1.9 x 2.7 m

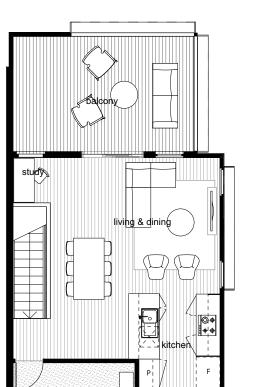
FIRST FLOOR DIMENSIONS	
Living	5.0 x 4.0 m
Bed 4	3.0 x 3.0 m
Kitchen	2.4 x 2.7 m
Study	11 v 13 m

Balcony

5.3 x 3.3 m



GROUND FLOOR FIRST FLOOR

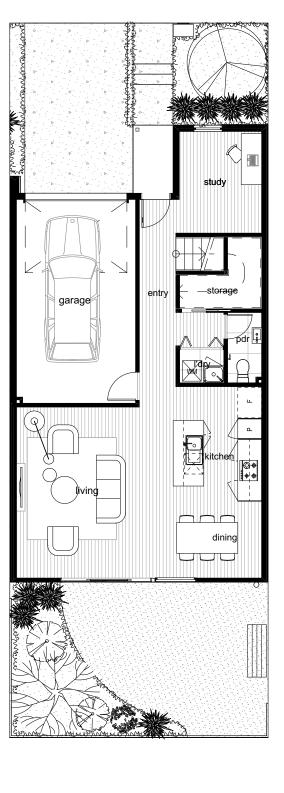


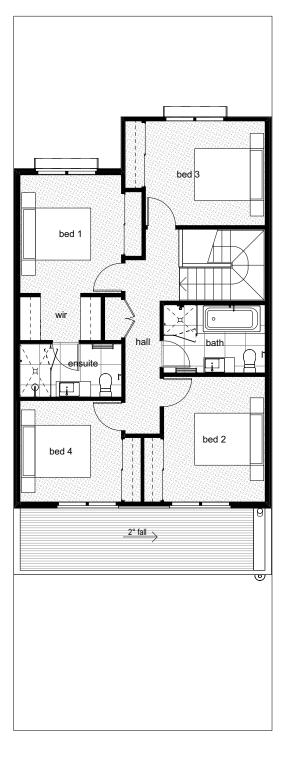
LOT Area	160 m²
Bedrooms	4
Bathrooms	2.5
Study	1
Carparks	2

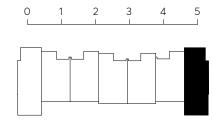
HOME DIMENSIONS		
Ground Floor Living	69.47 m²	
First Floor Living	82.32 m ²	
Garage	22.89 m²	
Total Internal	174.68 m²	
Porch	2.35 m ²	
Total Gross	177.03 m²	
Backyard	34.70 m²	

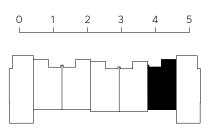
GROUND FLOOR	DIMENSIONS
Entry	1.0 x 6.1 m
Study	2.4 x 3.0 m
Powder Room	1.0 x 2.0 m
_aundry	1.3 x 1.0 m
Garage	3.5 x 6.0 m
Kitchen	2.6 x 3.3 m
_iving	4.6 x 5.0 m
Dining	2.6 x 2.2 m
Storage	2.4 x 1.0 m

FIRST FLOOR DIMI	ENSIONS
Bed 1	3.0 x 3.5 m
Bed 2	3.0 x 3.7 m
Bed 3	3.5 x 3.0 m
Bed 4	3.0 x 3.0 m
Ensuite	3.0 x 1.5 m
Bath	3.0 x 2.0 m
Wir	2.4 x 1.2 m
Hall	1.0 x 5.1 m









LOT 742 ELLIOT 4

LOT 743 ELLIOT 4

4.6 x 5.0 m

2.6 x 2.2 m 2.4 x 1.0 m

LOT Area	160 m²
Bedrooms Bathrooms Study Carparks	4 2.5 1 2

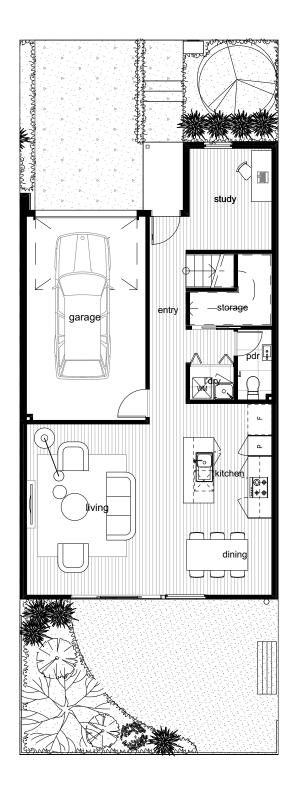
69.47 m ²
82.32 m ²
22.89 m²
174.68 m²
2.35 m ²
177.03 m ²
30.40 m ²

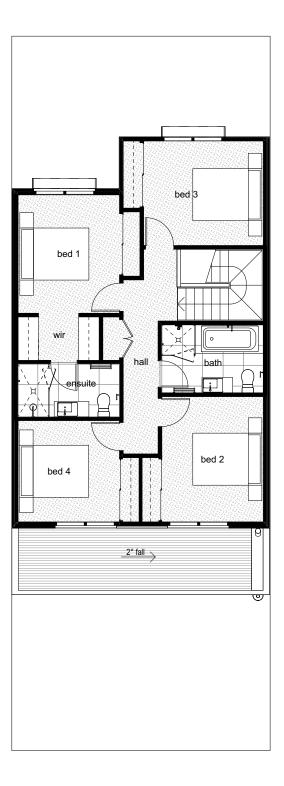
GROUND FLOOR DIMENSIONS

Entry	1.0 x 6.1 m
Study	2.4 x 3.0 m
Powder Room	1.0 x 2.0 m
Laundry	1.3 x 1.0 m
Garage	3.5 x 6.0 m
Kitchen	2.6 x 3.3 m
Living	4.6 x 5.0 m
Dining	2.6 x 2.2 m
Storage	2.4 x 1.0 m

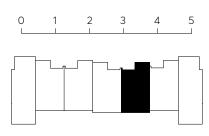
FIRST FLOOR DIMENSIONS

IKOT TEGOR DIMEN	5.5.10
Bed 1	3.0 x 3.5 m
Bed 2	3.0 x 3.7 m
Bed 3	3.5 x 3.0 m
Bed 4	3.0 x 3.0 m
insuite	3.0 x 1.5 m
Bath	3.0 x 2.0 m
Vir	2.4 x 1.2 m
Iall	1.0 x 5.1 m





GROUND FLOOR FIRST FLOOR



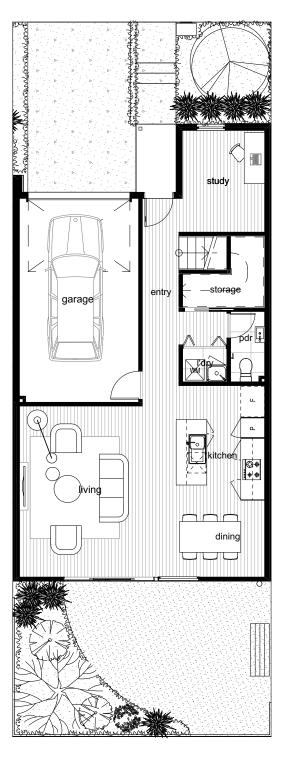
LOT Area	160 m²
Bedrooms	4
Bathrooms	2.5
Study	1
Carparks	2
HOME DIMENSION	ıs
Ground Floor Living	69.96 m²
First Floor Living	81.89 m²
Garage	22.89 m²
Total Internal	174.74 m²
Porch	2.35 m ²
Total Gross	177.09 m ²
Backyard	30.40 m²
GROUND FLOOR D	IMENSIONS
Entry	1.0 x 6.1 m
Study	2.4 x 3.0 m
Powder Room	1.0 x 2.0 m
Laundry	1.3 x 1.0 m
Garage	3.5 x 6.0 m
Kitchen	2.6 x 3.3 m
	16 50

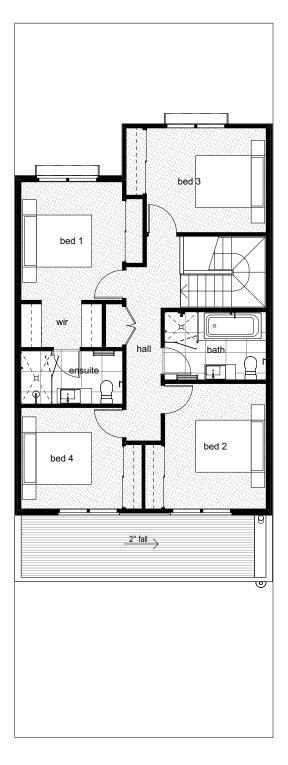
Living

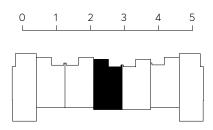
Storage

FIRST	FLOOR	DIMENSION	S

Bed 1	3.0 x 3.5 m
Bed 2	3.0 x 3.7 m
Bed 3	3.5 x 3.0 m
Bed 4	3.0 x 3.0 m
Ensuite	3.0 x 1.5 m
Bath	3.0 x 2.0 m
Wir	2.4 x 1.2 m
Hall	1.0 x 5.1 m
Bath	3.0 x 2.0 m







LOT 744 ELLIOT 4M

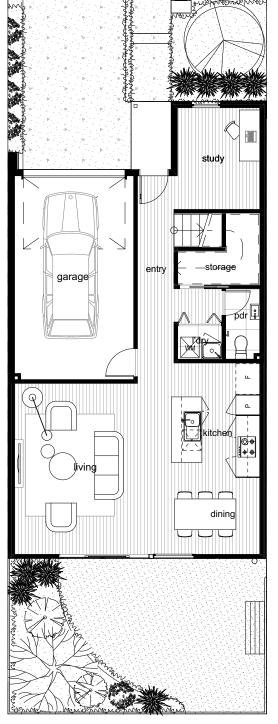
LOT 745 ELLIOT 4M

LOT Area	160 m²
Bedrooms	4
Bathrooms	2.5
Study	1
Carparks	2

HOME DIMENSIONS	
Ground Floor Living	69.47 m ²
First Floor Living	82.32 m ²
Garage	22.89 m ²
Total Internal	174.68 m²
Porch	2.35 m ²
Total Gross	177.03 m²
Backyard	34.70 m ²

GROUND FLOOR	DIMENSIONS
Entry	1.0 x 6.1 m
Study	2.4 x 3.0 m
Powder Room	1.0 x 2.0 m
Laundry	1.3 x 1.0 m
Garage	3.5 x 6.0 m
Kitchen	2.6 x 3.3 m
Living	4.6 x 5.0 m
Dining	2.6 x 2.2 m
Storage	2.4 x 1.0 m

FIRST FLOOR	DIMENSIONS
Bed 1	3.0 x 3.5 m
Bed 2	3.0 x 3.7 m
Bed 3	3.5 x 3.0 m
Bed 4	3.0 x 3.0 m
Ensuite	3.0 x 1.5 m
Bath	3.0 x 2.0 m
Wir	2.4 x 1.2 m
Hall	1.0 x 5.1 m
Bath	3.0 x 2.0 m



bed 1 bed 4	bed 3 bed 2 bed 2
_2° fall >	9
	•

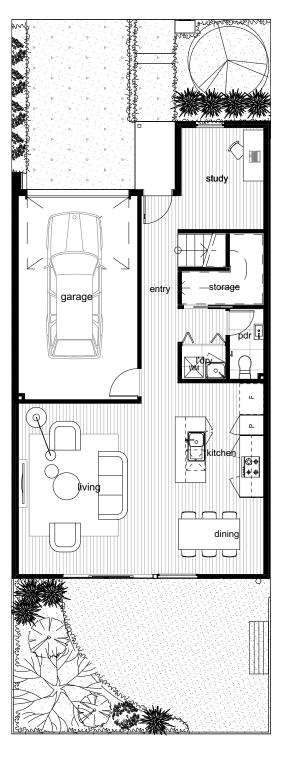
FIRST FLOOR GROUND FLOOR

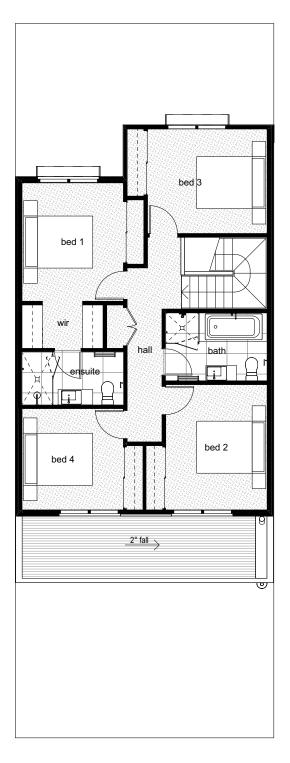
LOT Area	160 m²
Bedrooms	4
Bathrooms	2.5
Study	1
Carparks	2

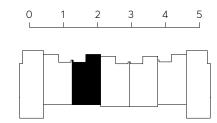
HOME DIMENSIONS	5
Ground Floor Living	69.47 m ²
First Floor Living	82.32 m ²
Garage	22.89 m ²
Total Internal	174.68 m²
Porch	2.35 m ²
Total Gross	177.03 m ²
Backyard	34.70 m²

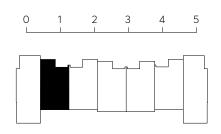
GROUND FLOOR	DIMENSIONS
Entry	1.0 x 6.1 m
Study	2.4 x 3.0 m
Powder Room	1.0 x 2.0 m
Laundry	1.3 x 1.0 m
Garage	3.5 x 6.0 m
Kitchen	2.6 x 3.3 m
Living	4.6 x 5.0 m
Dining	2.6 x 2.2 m
Storage	2.4 x 1.0 m

FIRST FLOOR DIMENSIONS	
Bed 1	3.0 x 3.5 m
Bed 2	3.0 x 3.7 m
Bed 3	3.5 x 3.0 m
Bed 4	3.0 x 3.0 m
Ensuite	3.0 x 1.5 m
Bath	3.0 x 2.0 m
Wir	2.4 x 1.2 m
Hall	1.0 x 5.1 m









LOT 746 SARAH 4

LOT Area	185 m²
Bedrooms	4
Bathrooms	2.5
Study	1
Carparks	2

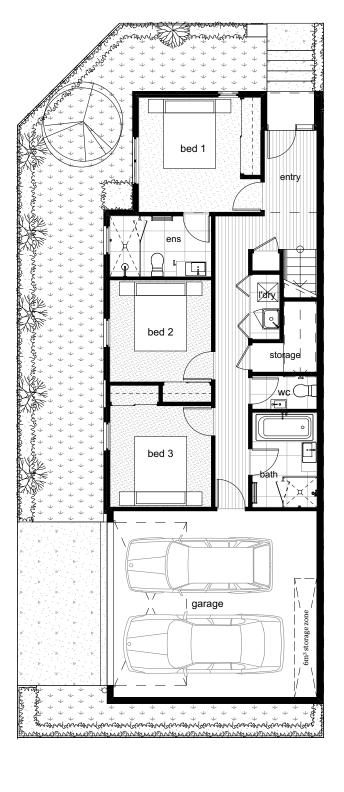
HOME DIMENSIONS	
Ground Floor Living	75.25 m ²
First Floor Living	53.82 m ²
Garage	35.96 m ²
Total Internal	165.03 m ²
Porch	1.37 m ²
Balcony	19.60 m²
Total Balcony & Porch	20.97 m ²
Total Gross	186.00 m²

GROUND FLOOR DIMENSIONS

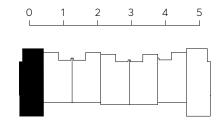
Entry	1.5 x 3.5 m
Hall	1.0 x 8.5 m
Garage	6.0 x 5.5 m
Bed 1	3.0 x 3.3 m
Bed 2	3.0 x 3.0 m
Bed 3	3.0 x 3.0 m
Storage	1.9 x 0.8 m
_aundry	0.8 x 1.9 m
Ensuite	3.0 x 1.8 m
Toilet	1.9 x 1.0 m
Bath	1.9 x 2.7 m
·	

FIRST FLOOR DIMENSIONS

_iving	5.0 x 4.0 m
Bed 4	3.0 x 3.0 m
Kitchen	2.4 x 2.7 m
Study	1.1 x 1.3 m
Balcony	5.3 x 3.3 m









ARCADIA BUILT TOWNHOMES FEATURES

STANDARD INCLUSIONS

SITE EXTERNAL	 Fixed site costs including all earthworks Building permit and all relevant fees (additional fees may apply if Checkpoint not engaged) Home owners warranty insurance, contract works insurance & public liability insurance Minimum 6 Star Energy Rating Assessment and Report Arcadia Built to connect all services (single phase underground power, natural gas, potable water & recycled water) NOTE: the client is liable for any account opening and/or connection fees, along with any service usage costs throughout the build duration. Temporary fencing Termite part A collars & part B physical barrier (ongoing inspections are owner's responsibility) Phone/internet conduit lead in (with drawstring) to external wall of dwelling, conduit from external point to nominated internal location (with drawstring) Minimum of 2 external taps, one in the front and one to the rear
EXTERNAL FINISHES AND ROOFING	 Fixed external finished and colours as per brochure spec A combination of Hebel render, foam render, painted Weathertex and cement sheet lining to underside of canopies and balconies Colourbond metal roofing, gutter, fascia, cappings, box gutters and flashings
WINDOWS AND EXTERNAL DOORS	 Timber entry door and frame, with Gainsborough Trilock windows Aluminium sliding doors & windows with keyed locks and flyscreens to be openable Slimline aluminium panel lift remote controlled garage door (2x remotes)
INTERNAL FINISHES GENERAL	 Haymes 2 coat paint system to all plastered walls (minimalist 2) and ceilings (flat white) Square set cornices to all living areas, bathrooms, ensuites and bedrooms, plaster cove cornices to the remainder Ceiling heights: 2700mm to living area level, 2550mm to non-living level Hume flush panel internal doors with stops and chrome hinges Gainsborough Liana Lever Passage sets to all pull handles 67mm x 18mm MDF architraves and skirtings Sliding robe doors 2100mm high White melamine finish to robes, fixed shelf and chrome hanging rods to bedrooms, additional robe tower to master Staircase with painted pine stringers, MDF treads & risers with a carpet pine handrail Carpet to bedrooms and upstairs passages (refer contract drawings for full extent) Engineered oak floating timber floors to living areas (refer contract drawings for full extent)
KITCHEN	 Artusi 600mm stainless steel electric underbench built-in oven and gas cooktop Artusi 600mm stainless steel built-in concealed rangehood, ducted to outside Artusi 600mm stainless steel free standing dishwasher Abey stainless steel sink and drip tray Abey – Gareth Ashton Lucia square sidelever sink mixer 20mm quartz stone benchtop 75mm x 300mm vertically laid wall tiles to kitchen splashback Laminate finish to kitchen cabinetry with soft close drawers (colours and finish as per individual selection) Waterpoint to fridge
BATHROOMS AND ENSUITE	 Abey Gareth Ashton double towel rails and toilet roll holders Abey Gareth Ashton Lucia basin mixer to surface mounted vanity basin Abey Park Avenue duel flush soft close vitreous china toilet Abey Gareth Ashton Lucia shower/bath mixer, dumper style showerhead (ensuite), curved bath spout and shower rail (bathroom) Laminate finish to cabinetry (colours and finish as per individual selection) 20mm quartz stone benchtop Polished edge mirrors above vanity (exact size and location as per contract drawings) Declina acrylic bath set into tiled podium Fully tiled shower base Concrete fusion 'pewter' ceramic 600mm x 600mm floor and wall tiles (tile layout as per contract drawings) Semi frameless shower screens and pivot doors Exhaust fans including self-sealing air flow draft stoppers
LAUNDRY	 45 litre stainless steel laundry tub in metal cabinet Abey mix master sink mixer Concrete fusion 'pewter' ceramic 600mm x 600mm floor and skirting tiles. Wall tiles above laundry tub (tile layout as per contract drawings)

STANDARD INCLUSIONS (CONT.)

ELECTRICAL AND HEATING

- Clipsal iconic double power points and light switches (white) with downlights (as per standard electrical layout in contract drawings)
- RCD safety switches (earth leakage detector)
- Smoke detectors interlinked to comply with AS3786
- 2 x free to air TV points and 2/3 data/phone points (exact location as per contract drawings)
- Exhuast fans including self-sealing air flow draft stoppers to ensuite, bathroom, laundry & WC
- Double fluorescent light to garage
- External up/down light fittings to external (exact location as per contract drawings)
- Downlights to balcony (exact location as per contract drawings)
- Gas ducted heating to living area and bedrooms
- Gas Instantaneous Hot Water System

LANDSCAPING AND FENCING

- Exposed aggregate concrete driveways and entry paths
- Plain concrete to rear courtyard (Laura only)
- · Daytek aluminium fold down clothesline
- Northcote pottery freestanding letterbox
- Garden beds with soil, mulch and planting as per contract drawings
- Combination of painted timber picket fencing and painted timber paling fencing (as per site specific contract drawings)

UPGRADES

COOLING UPGRADES

- Fully ducted cooling throughout
- Two split system air conditioners
- 2kW system to master bedroom
- 5kW system to living / dining room
- Ceiling fans to bedrooms

KITCHEN UPGRADES

ILVE Kitchen Appliances

- 900mm in-built gas cooktop
- 600mm electric oven
- 900mm concealed externally ducted rangehood
- 600mm freestanding dishwasher
- Viridian MiraEcho glass splashback with 200mm stone splashback skirt
- Abey undermount kitchen sink with gunmetal or black tap

BATHROOM UPGRADES

- Freestanding bath to bathroom
- Feature mosaic wall tile to ensuite
- Black tapware to bathroom and ensuite
- Gunmetal tapware to bathroom & ensuite
- Shaving cabinet with mirror to bathroom and ensuite

BEDROOM UPGRADE

• Wardrobe door mirror finish in lieu of vinyl

ELECTRICAL UPGRADE

As per electrical upgrade plans.

MOVE-IN OPTIONS

- Roller blinds to all windows and doors + TV antenna
- Double roller blinds to all windows & doors + TV antenna
- Flywire screen doors to sliding door to courtyard / balcony
- Security entry door
 - Security alarm with intercom
 - Ducted vacuum

ARCADIA BUILT IS SETTING THE STANDARD FOR MEDIUM DENSITY DEVELOPMENTS IN URBAN GROWTH AREAS.

Recognising the important role these homes play in contributing to the urban environment, we focus on using high quality, contemporary materials. We also carefully design both the exteriors and interiors to ensure each home not only looks great, but also functions well.

Elements such as articulated roofs, timber highlights, lock-up garages, private outdoor spaces, open plan living areas, and well appointed kitchens and bathrooms work together to form the DNA of Arcadia's architecture. We believe in sustainable construction that not only contributes positively to the environment, but also creates a home that is affordable to run and comfortable to live in all year round.

In 2015, Arcadia Built was recognised with a UDIA Award for Excellence in the 'Affordable Housing' category and in 2016 won the 'Judges Award' for the Saratoga Townhouses in Point Cook.





TOWNHOME ENQUIRIES:

CALL 03 8595 1288 LIVEATPAVILION.COM.AU/ARCADIABUILT

ARCADIA BUILT



arcadiabuilt.com.au

While this brochure reflects the proposed development at the time this brochure was created, the information it contains should be used as a general guide only. The representations of the development are artistic impressions only. In particular, the designs, plans, images, view lines, dimensions, layout, sizes and areas, facilities, amenities, infrastructure, number of lots, the configuration of these and other information contained in this brochure, the marketing display suite, internet site, videos, computer applications and all plans and schedules are indicative only (Property Information) and may change without notice depending on a range of variable factors including, but not limited to, council building approvals and planning consents, market conditions, finance and government and municipal requirements. This brochure does not constitute part of an offer or contract. All areas are provided in accordance with the Method of Measurement for Residential Property provided by the Property Council of Australia. Furniture and home decorator items are for illustrative purposes only and are not included in the purchase price. We recommend that you undertake your own enquiries, obtain independent legal advice and confirm the current Property Information at the time you enter into any purchase contract. Arcadia Built 153 723 301, Wolfdene 137 082 636 and Blueways 602 991 711 and their associated entities do not make any representations or give any warranties that the information set out in this brochure is or will remain accurate or complete at all times and disclaim all liability for harm, loss, costs or damage which arises in connection with any use or reliance on the information.'